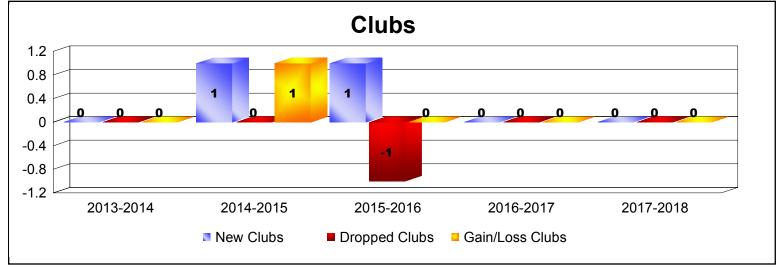
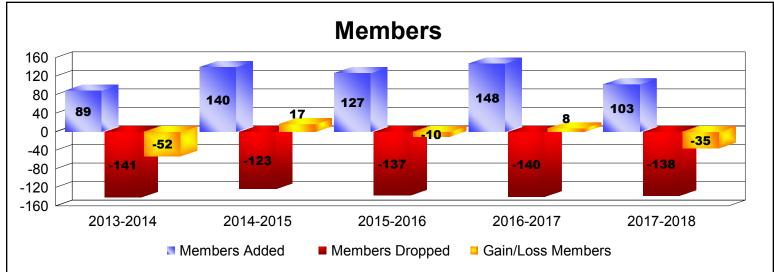
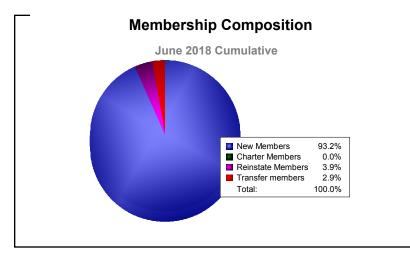
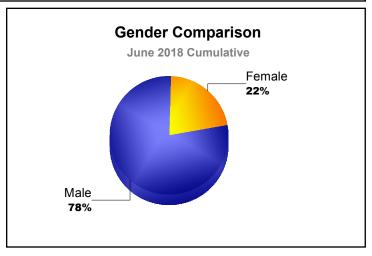
District 108TA1 As of June 2018 Cumulative

Year	New Clubs	Dropped Clubs	Gain/ Loss Clubs	New Members	Charter Members	Reinstate Members	Transfer Members	Total Member Added	Total Members Dropped	Gain/ Loss Members
2013-2014	0	0	0	77	0	8	4	89	-141	-52
2014-2015	1	0	1	111	20	8	1	140	-123	17
2015-2016	1	-1	0	94	23	5	5	127	-137	-10
2016-2017	0	0	0	138	0	7	3	148	-140	8
2017-2018	0	0	0	96	0	4	3	103	-138	-35
Average	0	0	0	103	9	6	3	121	-136	-14









MBR0065 Page 1 of 1 8/27/2018 9:22:27AM